## **Trade Units To Let**



Units 3 & 4
Brunswick Trade Park

# **ASHFORD**

**Kent TN23 1EL** 

#### Location

Located just off the A28 Chart Road about one mile from Ashford town centre, the International Railway Service and junction 9 of the M20. Join **Howdens**, **Benchmarx**, **Jayar**, **Wolseley** and **FFX Tools**.

### **Description**

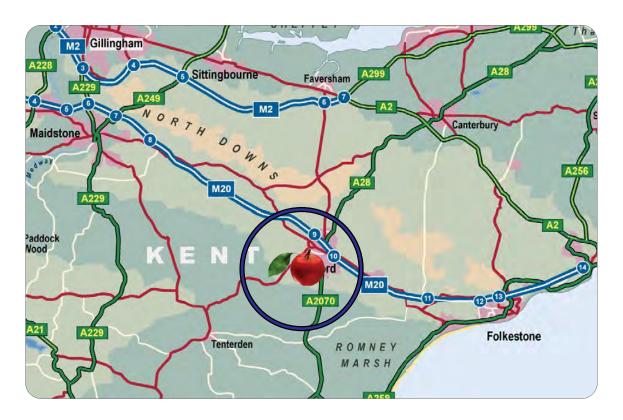
Two adjoining mid terrace industrial / warehouse units with integral offices. 3 phase power 20 ft eaves height. Rear access. Securable yard. Available individually or in combined

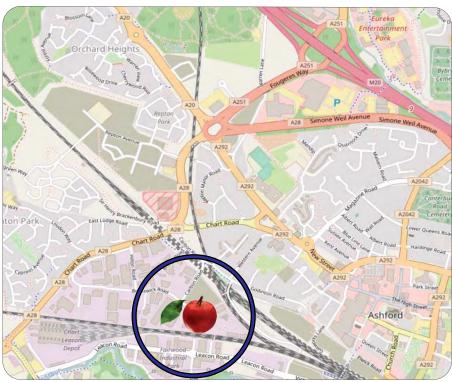
Unit 3 **6,398**Unit 4 **6,377**Total combined **12,775 sqft** 

#### **Terms**

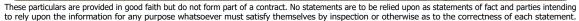
To let on new leases direct from owners at **£6.75 per sqft**, (£6.50 psf as a whole) plus vat. Combined rates payable for 2017/18 £43,829 pa (Rateable Value £91,500)















David Marriott
David@CoreCommercial.co.uk

Neil Mason

Neil@CoreCommercial.co.uk

Stephen Smith Stephen@CoreCommercial.co.uk

Stephen@CoreCommercial.co.uk

Core Commercial Limited, Unit 11 Offices, Dana Estate Transfesa Road, Paddock Wood, Kent TN12 6UT