Workshops and Yard To Let



Underwood Haulage Ashford Road

LENHAM

Kent ME17 2DL

Location

Lenham is 6 miles east of junction 8 of M20 motorway, 10 miles east of Maidstone and 9 miles west of Ashford. Lenham mainline railway station is 1.4 miles distant.

Description

2 portal framed workshops/warehouses and integral offices on a site of approx 1.4 acres. Main warehouse eaves 23'5 peak 28'. Offices have air con, suspended ceilings, carpet, kitchen. Rear workshop has eaves of 20' peak of 24'. 3 electric roller shutters, 2 vehicle pits. Large yard laid to compacted hardcore.

Main Warehouse 9 086

Offices G 2 260

Offices F <u>2 260</u> 13 606 Workshop 3 932

Rear Workshop Total

17 538 sqft

Mezzanine

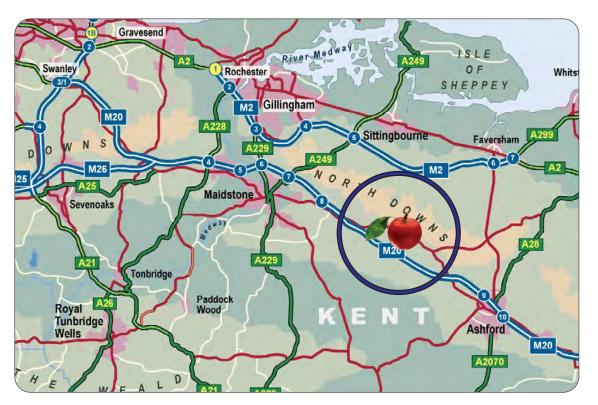
900 sqft

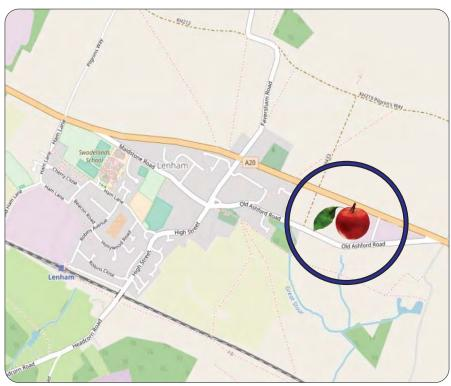
Site Area 1.4 acres

Terms

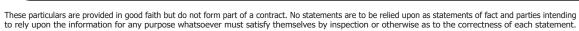
To let on a new lease at £165,000 pa plus vat, subject to contract. Rateable Value is £56,000, rates payable 2019/20 £28,224.













David Marriott
David@CoreCommercial.co.uk

Neil Mason

Neil@CoreCommercial.co.uk

Core Commercial Limited, Unit 11 Offices, Dana Estate Transfesa Road, Paddock Wood, Kent TN12 6UT















