Units & Yards To Let



Nuralite Industrial Estate, Canal Road, **GRAVESEND** Kent, ME3 7JA

Location

The estate is 3 miles north of the dualled A289 Wainscott Bypass and 4 miles from the M2 / A2 interchange, 13 miles east of the M25 junction. Lower Higham station is 1 mile away serving central London.

Description

Basic workshops/storage units and yards within self contained secure site. 24/7 On-site Manned Security.

Terms

To let on flexible terms. Rents include business rates, buildings insurance and service charge. All rents plus vat.

Unit 18	£30,000 pa
Unit 9	£13,200 pa
Unit 20	£21,600 pa
Unit 17B	£18,000 pa
Yard 38	£20,400 pa

Accommodation

Unit 18 - Warehouse & yard with 3 phase
power, roller shutter door, eaves height 15ft
Ground3,075 sqft
Yard:6,455 sqft

Unit 9 - A workshop unit with 3 phase power,lighting and roller shutter.Ground1,068 sqftFirst47 sqftTotal1,115 sqft

Unit 20 - Unit with double doors, threephase power and lighting.Total423 sqftYard6,928 sqft

Unit 17B - New lighting, 2 sets of double doors, w/c and Kitchen. 3 phase power. 1,410 sqft


Yards - Type 2 Surfaced Yards with Steel Palisade Fencing With Large Double Gates.

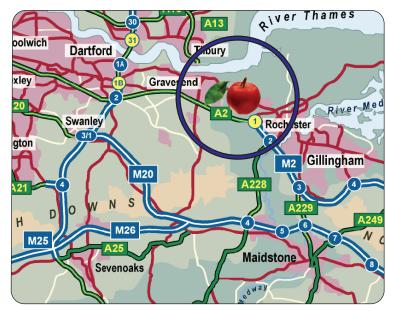
Yard 38 - 8,500 sqft

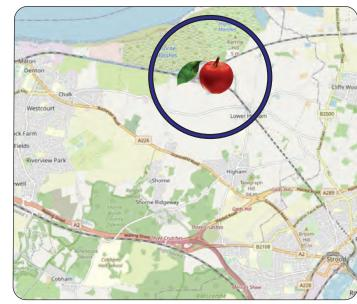
Office suites and container storage units also available. Details available upon request.

Units 500 - 3,500 sqft Yards 7,000 - 22,000 sqft











Neil Mason Neil@CoreCommercial.co.uk

David Marriott David@CoreCommercial.co.uk

Core Commercial Limited, Nettlestead House, Maidstone Road, Paddock Wood, Kent TN12 6DA and 6 Kevington Close, Orpington, Kent BR5 2NX









