# **Warehouse To Let**



Unit 18, Access 4:20 Bellingham Way Larkfield

# MAIDSTONE Kent ME20 7HP

#### Location

Larkfield lies to the west of Maidstone approx 30 miles from Central London. Situated just off New Hythe Lane, 2 miles from Junction 4 of the M20 motorway.

## Description

A modern detached clear span portal frame warehouse unit built in 2006. Air conditioned and heated first floor offices with reception and board room on ground. Cat II lighting. Alarm. Kitchenette. Toilets. 22 ft eaves height (25 ft peak). Parking and concrete loading to front. 3 phase power.

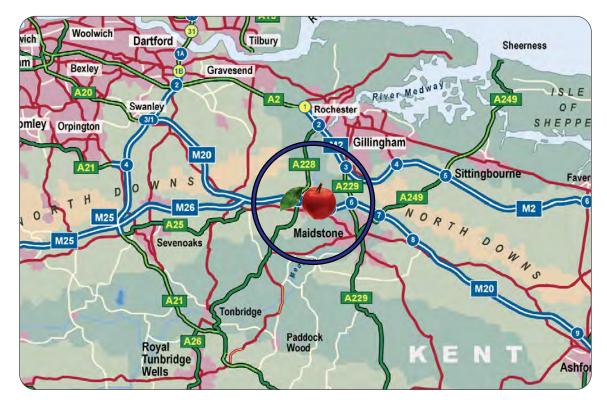
| Sqft | Sqft | Warehouse | 4,191 | Office | 998 | First | Office | 971 |

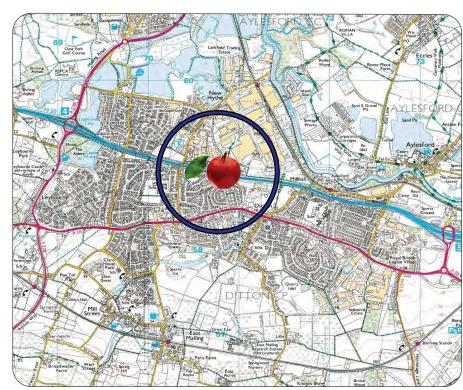
6,160 sf

### **Terms**

To Let at **£67,500** plus VAT. Rates payable 2023/24 £24,950 (Rateable Value £50,000).













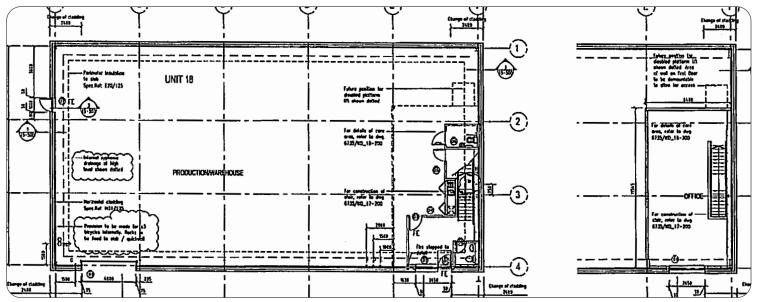
These particulars are provided in good faith but do not form part of a contract. No statements are to be relied upon as statements of fact and parties intending to rely upon the information for any purpose whatsoever must satisfy themselves by inspection or otherwise as to the correctness of each statement.

Core Commercial Limited, Unit 11 Offices, Dana Estate Transfesa Road, Paddock Wood, Kent TN12 6UT

CORE







These particulars are provided in good faith but do not form part of a contract. No statements are to be relied upon as statements of fact and parties intending to rely upon the information for any purpose whatsoever must satisfy themselves by inspection or otherwise as to the correctness of each statement.



## Neil Mason Neil@CoreCommercial.co.uk

**David Marriott** 

David@CoreCommercial.co.uk

Core Commercial Limited, Nettlestead House, Maidstone Road, Paddock Wood, Kent TN12 6DA and 6 Kevington Close, Orpington, Kent BR5 2NX