## **Warehouses & Yards To be Let**



Unit 1 St Michael's Close Aylesford

# MAIDSTONE Kent ME20 7XE

#### Location

The property is situated Northwest of Maidstone, 1.6 miles to junction 6 of M20 off Forstal Road and Beddow Way at the end of St Michael's Close.

### **Description**

A new shell finish high bay warehouse with concrete yard. 24 hour use. Clear span steel portal frame construction with 27 ft eaves height (8.5m), insulated profiled steel cladding, 3 phase power, power floated floor, electric roller shutter doors, reinforced concrete yards with drainage.

Unit	Sqft	Net acre
2	5,732	0.46
3	5,732	0.59
4	5,732	0.56


#### **Terms**

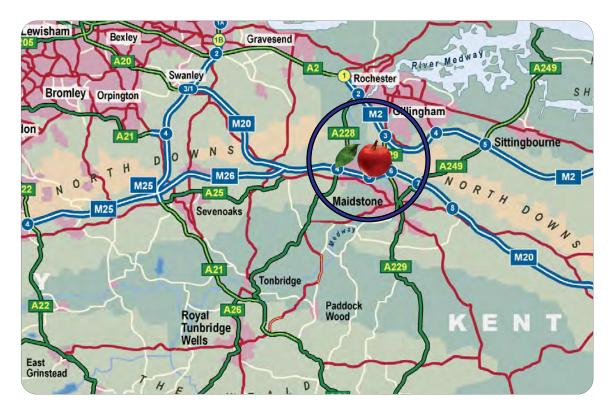
Units 2-4 To Let & available summer 2020. Terms upon application.

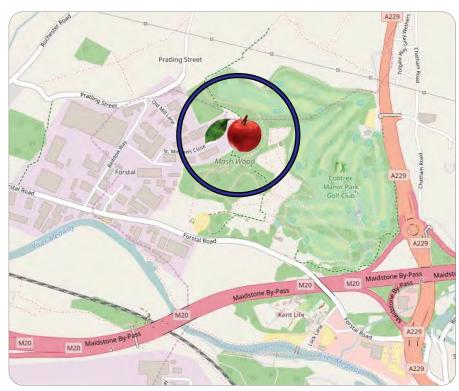


Unit 1 sold to Elliott Environmental Drainage Limited

6,000 on 0.5 acres











David Marriott
David@CoreCommercial.co.uk
Neil Mason

Neil@CoreCommercial.co.uk

These particulars are provided in good faith but do not form part of a contract. No statements are to be relied upon as statements of fact and parties intending to rely upon the information for any purpose whatsoever must satisfy themselves by inspection or otherwise as to the correctness of each statement.

Core Commercial Limited, Unit 11 Offices, Dana Estate Transfesa Road, Paddock Wood, Kent TN12 6UT



