# Warehouse / Workshop To Let



## Unit 22, Craft Marsh Estate, Gas Road SITTINGBOURNE Kent ME10 2QB

#### Location

Situated close to the established Trinity Trading Estate with easy access to the dualled A249. Located just off Gas Road in an established industrial location. The height under the railway bridge has recently been increased to allow access for large lorries.

### **Description**

A steel portal framed warehouse with steel cladding and roof light. Two roller shutter doors. Eaves height 20' (Peak 23'). 3 phase power. Sodium lights. 5 ton craneage. Covered storage / parking of 712 sqft. Small concrete yard

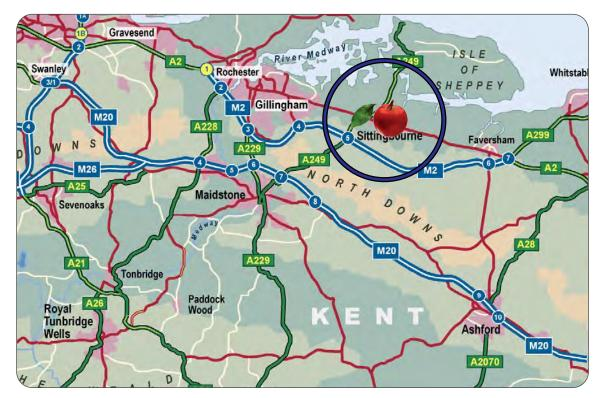
Workshop 8,999 Ancillary 678

Total 9,677 sqft

#### **Terms**

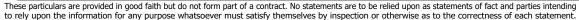
To Let at **£52,500** (£5.42per sqft), Rates to be re-assessed.













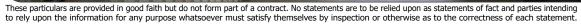
David Marriott
David@CoreCommercial.co.uk
Neil Mason
Neil@CoreCommercial.co.uk

Core Commercial Limited, Unit 11 Offices, Dana Estate Transfesa Road, Paddock Wood, Kent TN12 6UT











David Marriott
David@CoreCommercial.co.uk

Neil Mason
Neil@CoreCommercial.co.uk

Core Commercial Limited, Unit 11 Offices, Dana Estate Transfesa Road, Paddock Wood, Kent TN12 6UT