



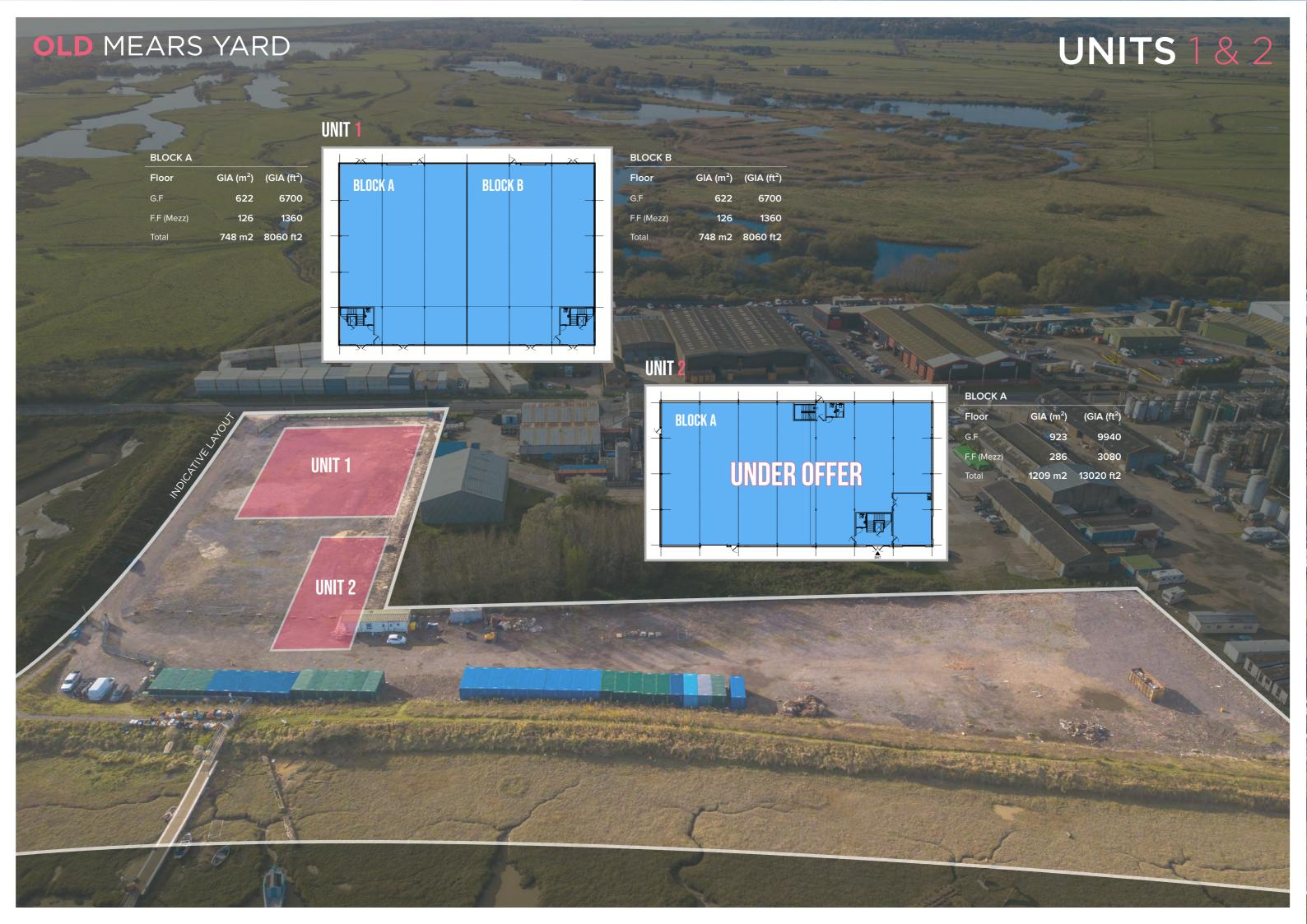
AVAILABLE LATE 2022

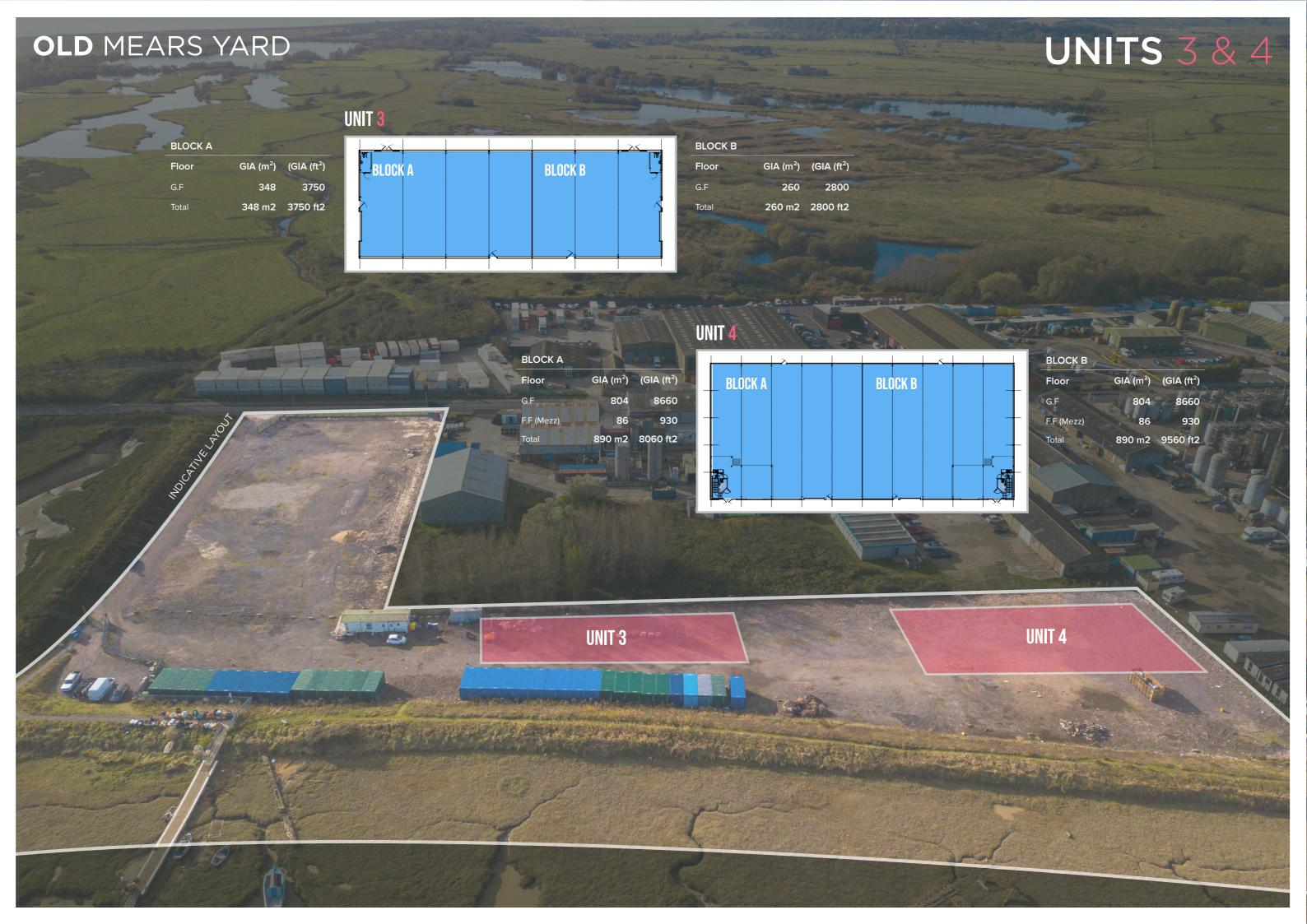
OLD MEARS BUSINESS PARK MULTI-UNIT DEVELOPMENT

RYE HARBOUR, EAST SUSSEX TN31 7TE









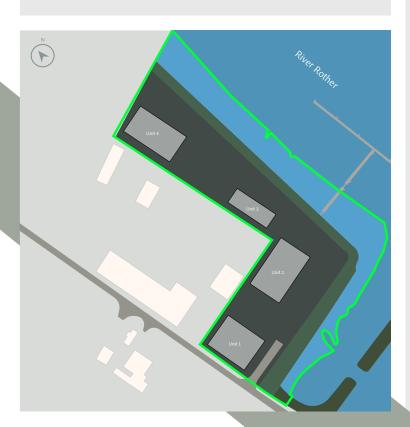
LOCATION

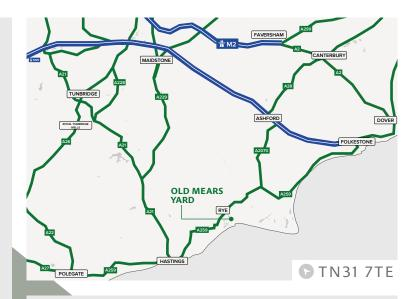
The Port of Rye is a thriving commercial harbour for fishing and general cargo vessels with wharfage for ships up to 300ft. The port lies along the estuary of the river Rother on the south coast of East Sussex where moorings are home to Rye's fleet of fishing and leisure craft. The harbour itself is a mile or so downstream from the town of Rye, which is situated about 15 miles south of Ashford and 10 miles north-east of Hastings.

DRIVING DISTANCES

| RYE | 1.7 miles |
|---------------------------|-----------|
| HASTINGS | 13 miles |
| ASHFORD | 21 miles |
| M20 J10 | 21 miles |
| CHERITON (CHANNEL TUNNEL) | 32 miles |
| DOVER | 41 miles |
| LONDON | 83 miles |

Source: Google Maps





ACCOMMODATION

These four new units are of portal frame construction with profiled cladding, roller shutter doors and separate personnel doors.

| DESCRIPTION | AREA (SQ M) | AREA (SQ FT) |
|----------------------|-------------|--------------|
| UNIT 1 | 1,496 | 16,120 |
| UNIT 2 (UNDER OFFER) | 1,209 | 13,020 |
| UNIT 3 | 608 | 6,550 |
| UNIT 4 | 1,780 | 19,180 |
| TOTAL | 5,093 | 54,870 |

SPECIFICATION



7.1 - 9m Eaves Height



Roller Shutter Doors



3 Phase Electrical Supply



BREEAM Rating 'Very Good'



Secure Yard



Portal Frame Construction



EPC Rating



EV charging Points



Profiled Cladding

For more information, please contact the agents:

Viewings strictly by appointment.



Richard Stafford 01233 613900 richard@staffordperkins.co.uk



Neil Mason 01892 834483 Neil@CoreCommercial.co.uk